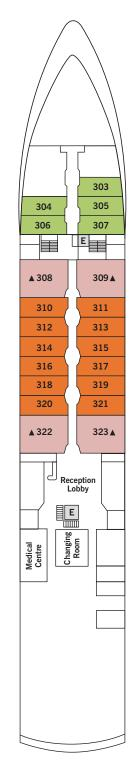
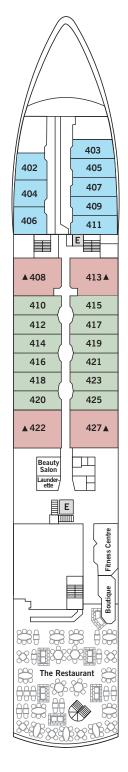
SILVER EXPLORER – Deck Plans



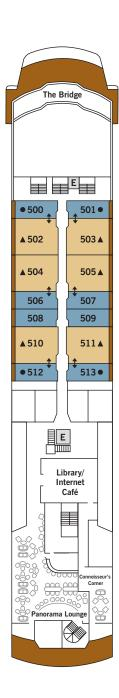
DECK 3

Reception Desk Medical Centre Changing Room Expedition Office



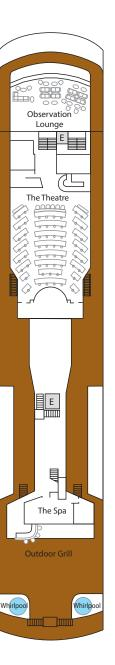
DECK 4

Beauty Salon
Launderette
Boutique
Fitness Centre
The Restaurant



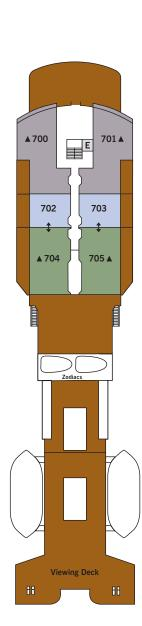
DECK 5

The Bridge Library / Internet Café Connoisseur's Corner Panorama Lounge



DECK 6

Observation Lounge
The Theatre
The Spa
Outdoor Grill



DECK 7

Viewing Deck

SILVER EXPLORER SILVER EXPLORER

SUITE CATEGORIES

Owner's Suite
Grand Suite
Silver Suite
Medallion Suite
Expedition Suite
Veranda Suite
Vista Suite
View Suite
Explorer Suite
Adventurer Suite

SPECIFICATIONS

Lloyd's register
Ice-class rating
Crew
Officers International
Guests
Tonnage 6,072
Length 354 Feet/107.9 Metres
Width 52 Feet/15.8 Metres
Speed 14 Knots
Passenger Decks
3rd Guest Capacity
Fixed Queen beds
Connecting suites
Refurbished 2009
Registry Bahamas

Suite diagrams shown are for illustration purposes only and may vary from actual square footage. Please refer to suite specifications for square footage.

SILVER EXPLORER – Suite Diagrams

- All suites feature: Butler service
 - Champagne upon request
 - Refrigerator and bar setup stocked with your preferences
- ce
- Pratesi® fine bed linens and
- down duvet covers

 Premium mattresses
- A choice of nine pillow types
- iPod docking station
- Plush robes and slippers
- Personalised stationeryUmbrella
- Daily suite service with nightly turndown
- Complimentary WiFi Internet access



OWNER'S SUITE

Owner's Suites can accommodate three guests.

728 SQ. FT. / 67 M^2 INCLUDING PRIVATE BALCONY (158 SQ. FT. / 15 M^2)

- Teak style balcony with patio furniture and floor-to-ceiling glass doors
- Living room with sitting area
- Twin beds or queen-sized bed
- Marbled bathroom, with full-sized bath and separate shower
- Choice of bathroom amenities
- Walk-in wardrobe with personal safe
- Vanity table with hair dryer
- Writing desk
- Two flat screen televisions with interactive video, on-demand movies and music, and satellite news programming
- Laundry service
- Illy espresso machine
- Afternoon canapés upon request
- Dinner at officer's table
- Four hours of Internet service per suite, per voyage segment
- Two hours of worldwide phone use from your suite, per voyage segment
- Unlimited complimentary internet access





GRAND SUITE

Grand Suites can accommodate three guests.

618 SQ. FT. / 57 M^2 INCLUDING PRIVATE BALCONY (86 SQ. FT. / 8 M^2)

- Teak style balcony with patio furniture and floor-to-ceiling glass doors
- Living room with sitting area
- Twin beds or queen-sized bed
- Marbled bathroom with full-sized bath and separate shower
- Choice of bathroom amenities
- Walk-in wardrobe with personal safe
- Vanity table with hair dryer
- Writing desk
- Two flat screen televisions with interactive video, on-demand movies and music, and satellite news programming
- Laundry service
- Illy espresso machine
- Afternoon canapés upon request
- Dinner at officer's table
- Four hours of Internet service per suite, per voyage segment
- Two hours of worldwide phone use from your suite, per voyage segment
- Unlimited complimentary internet access





MEDALLION SUITE

400 SQ. FT. / 37 M² INCLUDING PRIVATE BALCONY (86 SQ. FT. / 8 M²)

- Teak style balcony with patio furniture and floor-to-ceiling glass doors
- Sitting area
- Twin beds or queen-sized bed
- Marbled bathroom with full-sized bath and separate shower
- Choice of bathroom amenities
- Writing desk
- Hair dryer
- Personal safe
- Flat screen television with interactive video, on-demand movies and music, and satellite news programming
- Laundry service
- Afternoon canapés upon request
- Dinner at officer's table
- Unlimited complimentary internet access



SILVER SUITE EXPEDITION SUITE

Silver and Expedition Suites can accommodate three guests.

SILVER SUITE — 422 SQ. FT./39 M² INCLUDING 2 FRENCH BALCONIES (30 SQ. FT./3 M2)

EXPEDITION SUITE — 388 - 397 SQ. FT./ $36-37~\text{M}^2$ WITH 2 VIEW WINDOWS OR 2 LARGE PICTURE WINDOWS

- Two French balconies with floor-toceiling glass doors (Silver Suite)
- Two view windows (Expedition Suite, Deck 3)
- Two large picture windows (Expedition Suite, Deck 4)
- Living room (with convertible sofa to accommodate an additional guest)
- Twin beds or queen-sized bed
- Marbled bathroom with full-sized bath and separate shower
- Choice of bathroom amenities
- Walk-in wardrobe with personal safe
- Vanity table with hair dryer
- Writing desk
- Two flat screen televisions with interactive video, on-demand movies and music, and satellite news programming
- Laundry service
- Afternoon canapés upon request (Silver Suite)
- Dinner at officer's table (Silver Suite)
- Unlimited complimentary internet access





VERANDA/VISTA/ VIEW SUITE

VERANDA SUITE — 206 - 216 SQ. FT./ 19 - 20 M² INCLUDING FRENCH BALCONY (16 SQ. FT. / 1.5 M²)

VISTA SUITE — 192 SQ. FT. / 18 M² WITH LARGE PICTURE WINDOW

VIEW SUITE — 192 SQ. FT. / 18 M² WITH VIEW WINDOW

- French balcony with floor-to-ceiling glass doors (Veranda Suite)
- Large picture window providing panoramic ocean views (Vista Suite)
- View window (View Suite)
- Sitting area
- Twin beds or queen-sized bed (Veranda Suites 500, 501, 512 and 513 have a fixed queen-sized bed)
- Triple capacity that can accommodate young children on sofa bed (View Suites 310, 311, 312, 313 and Vista Suites 410,412, 415 and 417)
- Marbled bathroom with tub/shower combination
- Choice of bathroom amenities
- Writing deskHair dryer
- Personal safe
- Flat screen television with interactive video, on-demand movies and music, and satellite news programming
- One hour of complimentary internet access per guest/per day





EXPLORER SUITE ADVENTURER SUITE

EXPLORER SUITE — 175 – 190 SQ. FT./
16 – 18 M² WITH VIEW WINDOW

ADVENTURER SUITE — 157 – 167 SQ. FT./
14 – 15 M² WITH 2 PORTHOLES

- View window (Explorer Suite)
- Two portholes (Adventurer Suite)
- Sitting area
- Twin beds or queen-sized bed
- Marbled bathroom with tub/ shower combination
- Choice of bathroom amenities
- Writing desk
- Hair dryer
- Personal safe
- Flat screen television with interactive video, on-demand movies and music, and satellite news programming
- One hour of complimentary internet access per guest/per day

LARGE PICTURE WINDOW: 47in. x 43in. / 120cm x 110cm VIEW WINDOW: 31.5in. x 31.5in. / 80cm x 80cm PORTHOLE: 15.75in. diameter / 40cm diameter Suite diagrams and deck plans are for



illustration purposes only.

